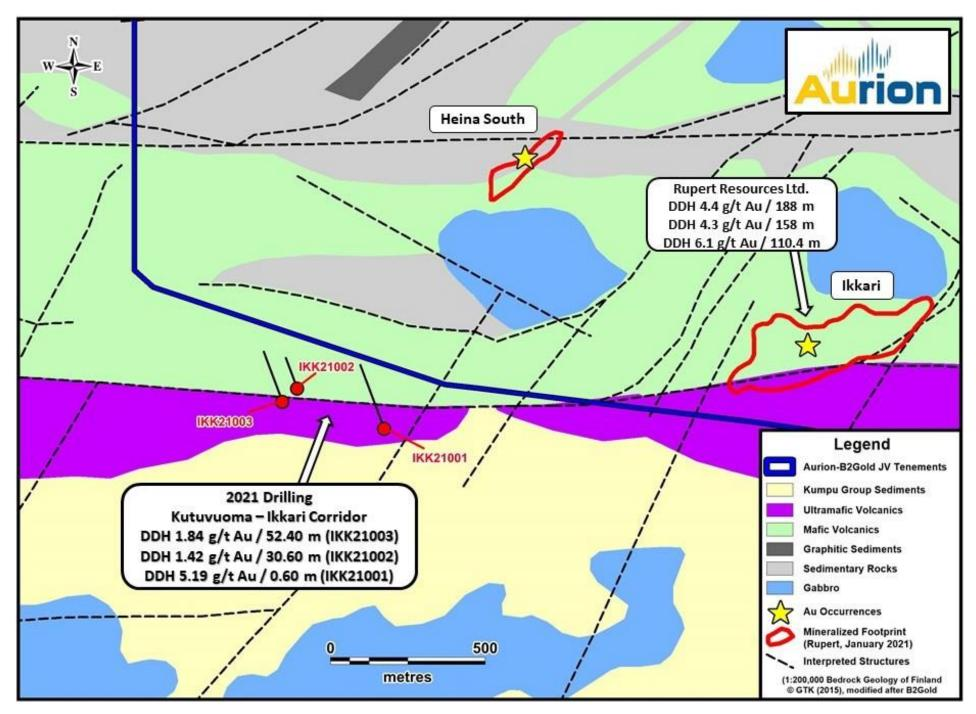


Figure 1: Map of the eastern part of the Aurion-B2Gold JV area.



Link to Figure 2: Drill hole locations.

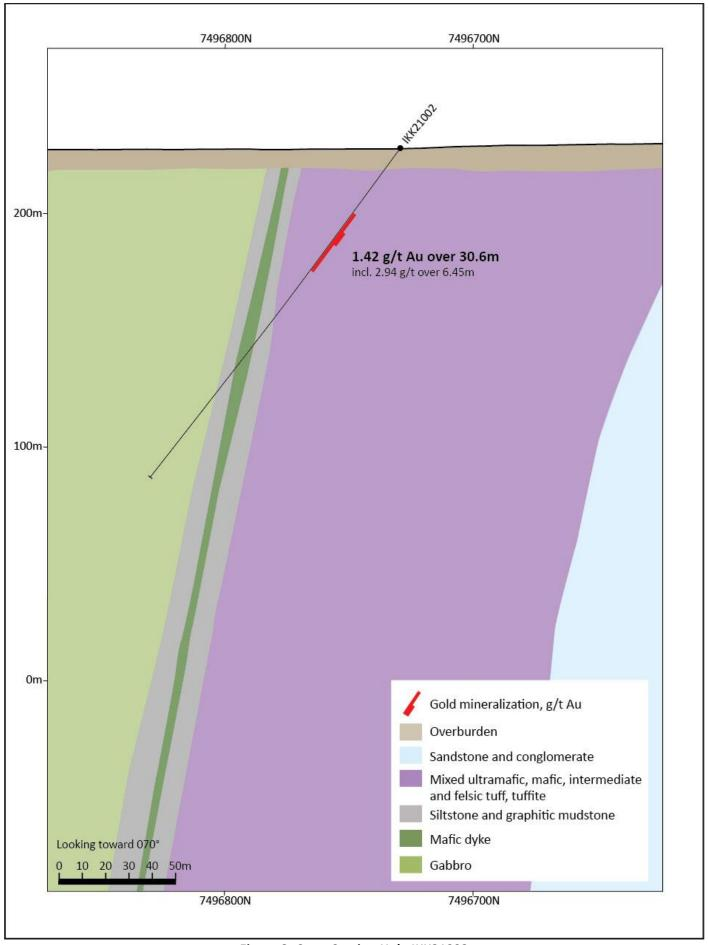


Figure 3: Cross Section Hole IKK21002

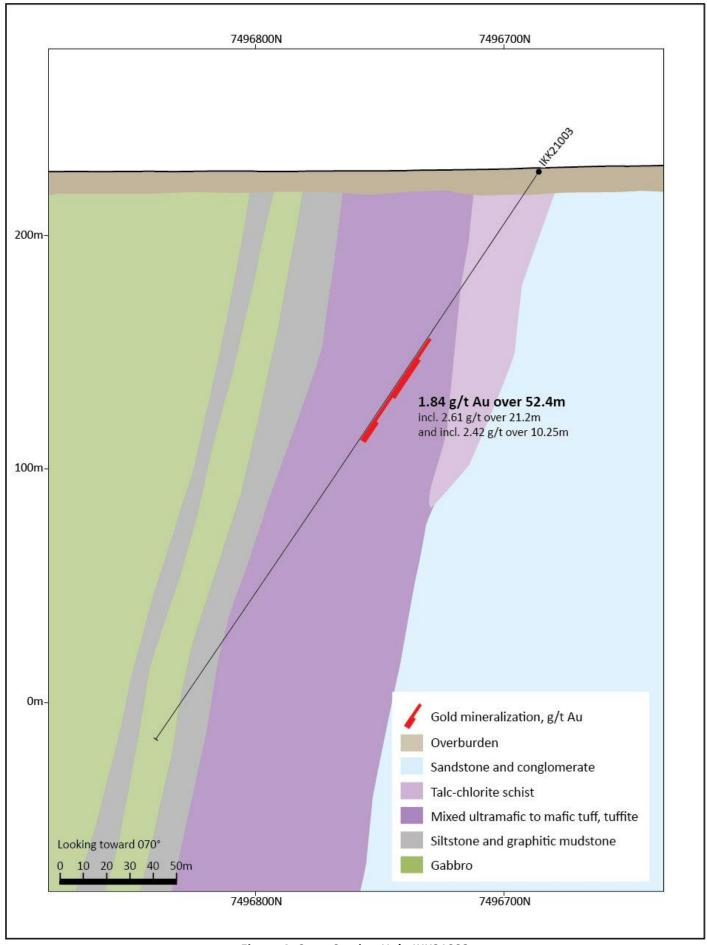


Figure 4: Cross Section Hole IKK21003



Qtz-Mt-Py vein (left) in chlorite-sericite altered ultramafic tuff (16.2m).



Discordant Qtz-Mt vein in ultramafic tuff (27.5m).



Sheared Mt-Sil-FeCarb-Chl tuffite hosting 0.5-1% fine-grained Py (35.4 and 36.6m).



FeDol-Mt-Chl-altered mafic tuff, 1% disseminated Py (53.8m).

Figure 5: Images of IKK21002



Mt-Bt (minor ChI) and folded Qtz-Mt-Py veins mafic tuff (MT) ~122.5m



Chl-Bt-Mt-altered tuffite (TFT) hosting 7-15% of fine-grained PY (132-133m and 134m).

Figure 6: Images of IKK21003